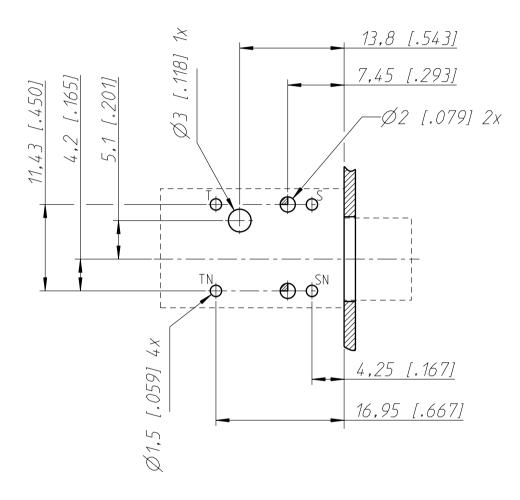
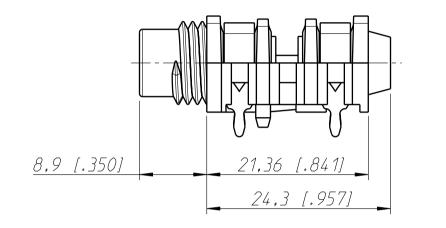
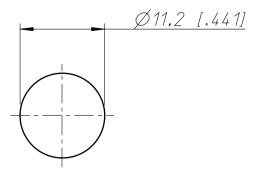
Print Bohrplan Bestückungsseite PCB-Layout (component side)

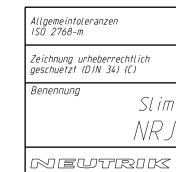
 $otin 3 \dots$  Anschraubbohrung (srew hole) optional  $otin 2 \dots$  Zentrierstiftbohrungen (location pin holes)  $otin 1.5 \dots$  Kontaktbohrungen (contact holes)





Frontplattenausschnitt (Rückseite) Panel cut out (rear side)





	[.253] [.620]			6.5 [.256]	
	Werkstoff	Massstab:		Datum	Name
			Gezeichnet	28.01.03	Ender
htlich	-	2:1	Freigegeben	-	_
(C)	-	( <i>A 3</i> )	Geaendert	-	-
Slim Jack NRJ4HH ROCKS ÆNGE FL-9494 SCHAAN			AendNr. - Ersatz fuer: Zeichn. Nr. S	T-NRJ4,	AendIndex - Blatt 1 von 1 Bl. HH

## **Mouser Electronics**

Authorized Distributor

Click to View Pricing, Inventory, Delivery & Lifecycle Information:

Neutrik: NRJ4HH